

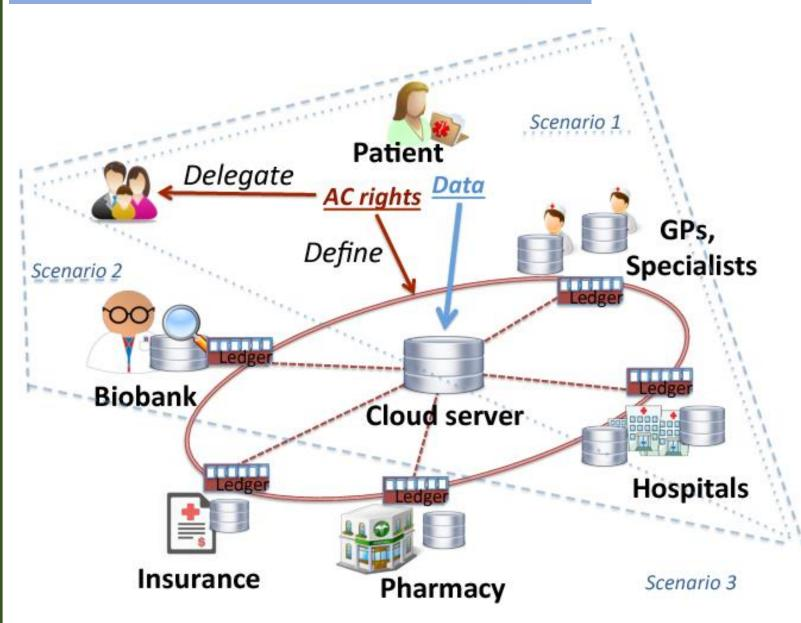
医療データを対象としたデータセット蒸留に関する検討

Guang Li, Ren Togo, Takahiro Ogawa, Miki Haseyama

Graduate School of Information Science and Technology



Medical data sharing



- > Although a large medical facility may provide adequate healthcare information, a single small medical facility does not have the capacity.
- \succ It is necessary to obtain adequate healthcare information through transmission between multiple hospitals.
- The sharing of medical data plays an essential role in enabling the cross-agency flow of healthcare information and improves the quality of medical services [1].

Problems



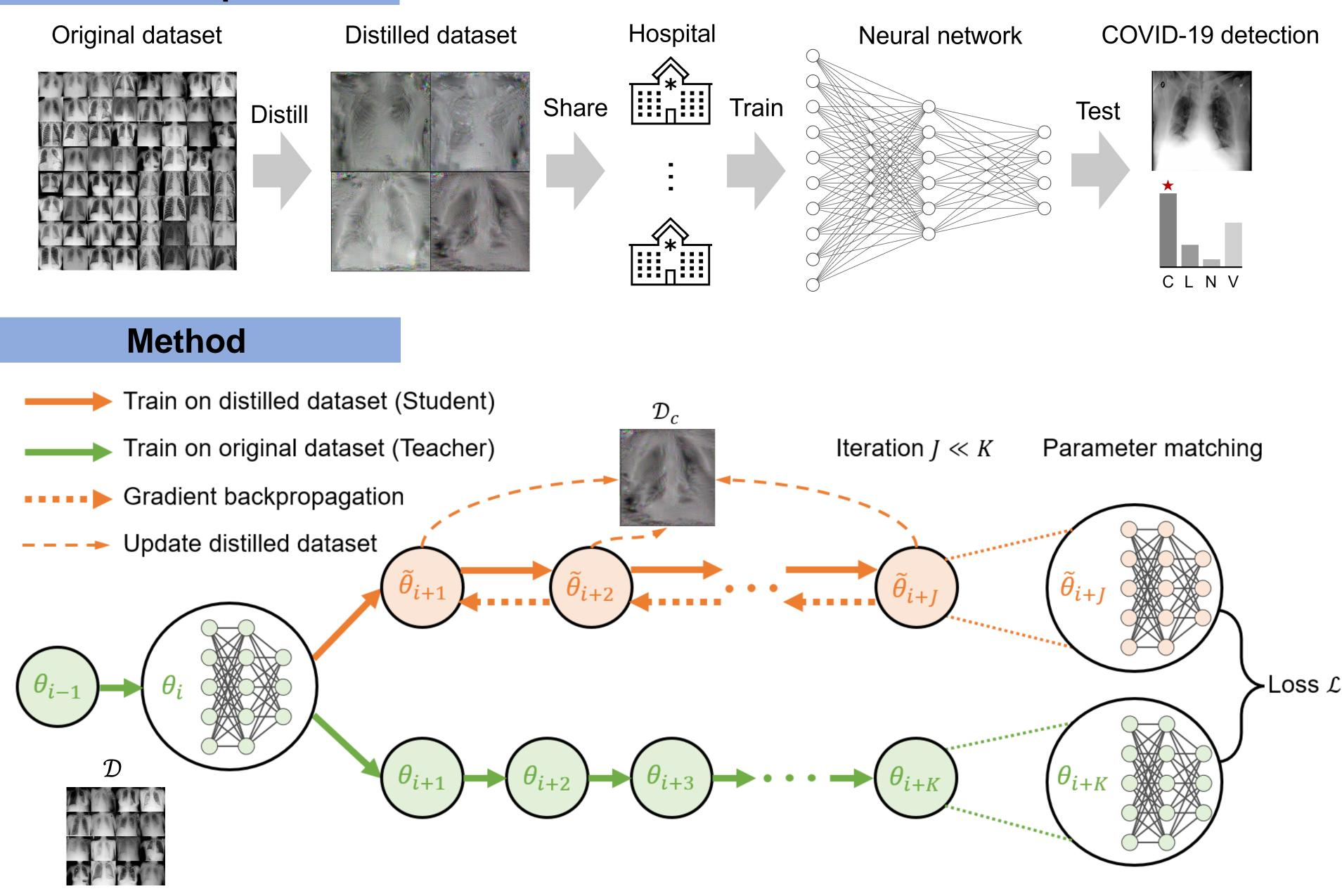
- Problem 1: Privacy protection has been a severe issue hindering the process when sharing medical image datasets from different hospitals.
- **Problem 2:** Sharing large-scale high-resolution medical image datasets increases transmission and storage costs.
- \succ The solution to these problems will significantly promote the development of medical dataset sharing [2].



Medical dataset sharing between hospitals is needed.

PROPOSED METHOD

Concept



A method to solve existing problems is needed.

The objective of our method is to have the parameters of the student network trained on the distilled dataset match the parameters of the teacher networks trained on the original dataset [3].

Before the distillation process, we first train many teacher networks on the original COVID-19 dataset \mathcal{D} and obtain their parameters.

Then we perform gradient descent updates on the student parameters with respect to the cross-entropy loss of the distilled dataset \mathcal{D}_{c} .

The final loss \mathcal{L} calculate the normalized L_2 error between updated student parameters $\tilde{\theta}_{i+I}$ and teacher parameters θ_{i+K} .

Finally, we minimize the loss and backpropagate the gradient through all updates to the student network for obtaining the optimized distilled dataset \mathcal{D}_{c} .

After obtaining the distilled dataset, we can share it with different hospitals and train neural networks for high-accuracy COVID-19 detection.

Novelty: Since the size of the distilled medical image dataset has been significantly compressed and the images are also anonymized, the sharing of medical datasets between different hospitals will be more efficient and secure.

COMPUTING | OPINION

How to Make Artificial

Intelligence More Democratic

A new type of learning model uses far less data than conventional AIs, allowing researchers

with limited resources to contribute

By Ryan Khurana on January 2, 2021 عرض هذا باللغة العربية

Our method can achieve high COVID-19 detection accuracy even when using scarce distilled chest X-ray images.

EXPERIMENTAL RESULTS

Quantitative evaluation Dataset The largest open COVID-19 CXR dataset [4] From Scratch Class Test Train Total 74.2% Ground Truth (GT) 723 2,893 С 3,616 66.8% C: COVID-19 62.3% 6,012 4,810 1,202 L: Lung Opacity 60% 53.9% 10,192 8,154 2,038 Ν N: Normal V: Viral Pneumonia 269 1,076 1,345 V 40% 28.4% Settings 30% Dataset distillation:

The number of teacher networks: 100

- \blacktriangleright Distillation iteration: 5,000
- The number of distilled data: 20 images per class
- Network structure: 128-width 5-depth ConvNet
- Training scheme: training from scratch
- Evaluation: 4-class accuracy

Comparative methods:

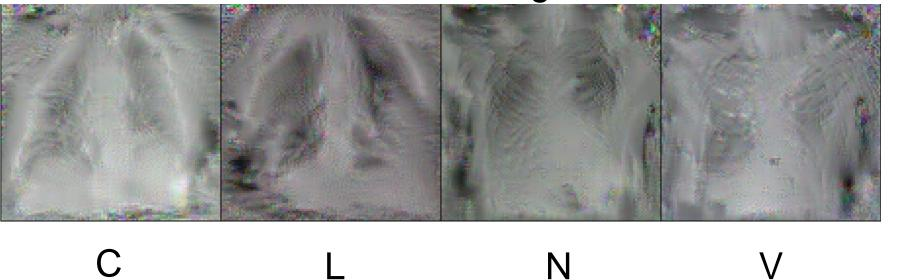
- SKD: Self-knowledge distillation based selfsupervised learning
- > BYOL: Bootstrap your own latent
- SimSiam: Simple Siamese representation learning
- > MAE: Masked Autoencoder
- Transfer learning
- Training from scratch

Qualitative evaluation

Real image



Distilled image





PSYCHOLOGY Why Kids Are Afraid to Ask for Help Kayla Good and Alex Shaw | Opinio

Cockatoos Work to Outsmart Humans ir

READ THIS NEXT

PUBLIC HEALTH

Vie Dickmai

Darren Incorvaia

The Hidden Toll of Wildfires

Escalating Garbage Bin Wars

SCIENTIFIC

AMERICAN_®

CEANS Who Owns the Ocean's Genes? Tension on the High Seas This year, GPT-3, a large language model capable of understanding text,

For example, soft distillation techniques have already impacted medical Al research, which trains its models using sensitive health information. In one recent paper [1], researchers used soft distillation in diagnostic xray imagery based on a small, privacy-preserving data set.

- Featured in Scientific American, Deccan Herald, 日本経済新聞, 环球科学, 机器之心, 腾讯新闻, 网易新闻 Cited at NeurIPS, ICML, ICLR, CVPR
- Cited by MIT, Stanford, UC Berkeley, CMU
- Awesome-Dataset-Distillation (GitHub: 400 stars)

Most Popular AI Research Aug 2022



[1] Guang Li, et al., "Soft-label anonymous gastric X-ray image distillation," in IEEE ICIP, pp. 305-309, 2020.

- [2] Guang Li, et al., "Compressed gastric image generation based on soft-label dataset distillation for medical data sharing," Elsevier CMPB, pp. 1-9, 2022.
- [3] Guang Li, et al., "Dataset distillation for medical dataset sharing," arXiv preprint arXiv:2209.14603, pp. 1-5, 2022.
- [4] Guang Li, et al., "Self-knowledge distillation based self-supervised learning for COVID-19 detection from chest X-ray images," in IEEE ICASSP, pp. 1371-1375, 2022.

This study was partly supported by AMED Grant Number JP21zf0127004, the Hokkaido University-Hitachi Collaborative Education and Research Support Program, and the MEXT D-Drive-HU Program.